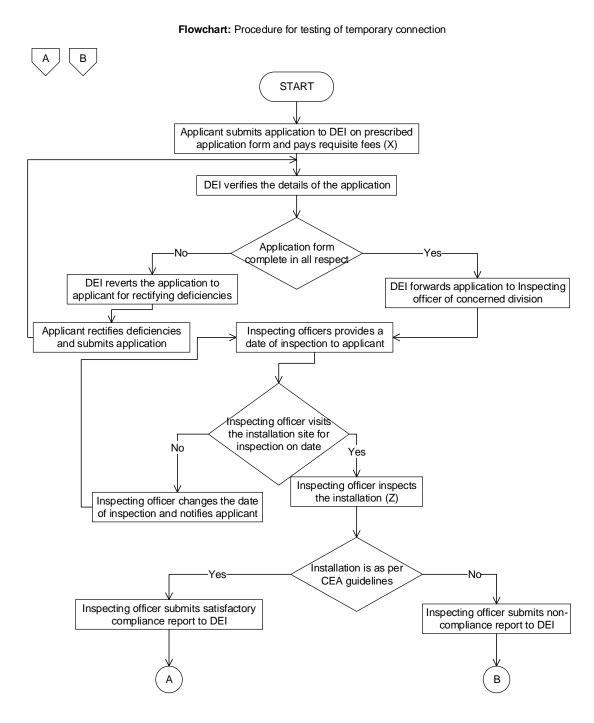
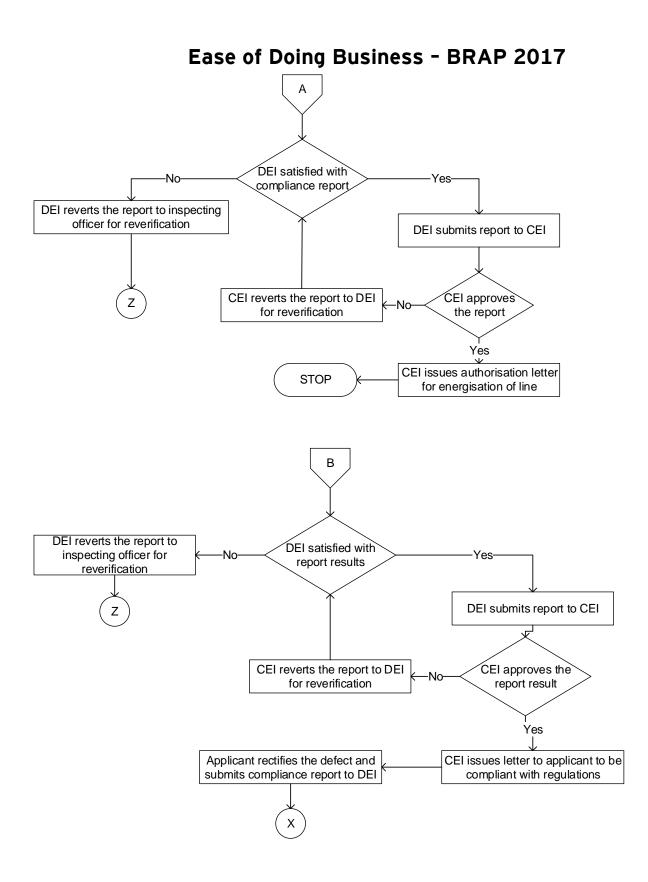
1. Procedure for testing of temporary connection



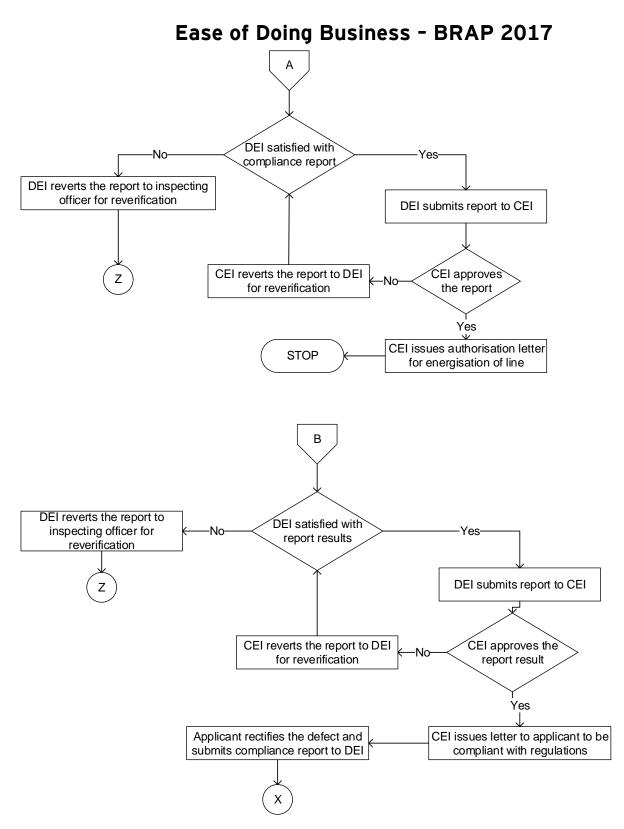


Document checklist for testing of temporary connection:

- Application Form
- Details of Generator and transformer (if applicable)
- Challan Receipt

2. Procedure for retesting of temporary connection

Flowchart: Procedure for re-testing of temporary connection В А START Applicant submits application to DEI on prescribed application form and pays requisite fees (X) DEI verifies the details of the application Application form No Yes complete in all respect DEI reverts the application to DEI forwards application to Inspecting applicant for rectifying deficiencies officer of concerned division \mathbf{V} Applicant rectifies deficiencies Inspecting officers provides a and submits application date of inspection to applicant Inspecting officer visits the installation site for inspection on date No Yes Inspecting officer inspects the installation (Z) Inspecting officer changes the date of inspection and notifies applicant Ínstallation is as per Yes No **CEA** guidelines Inspecting officer submits satisfactory Inspecting officer submits noncompliance report to DEI compliance report to DEI

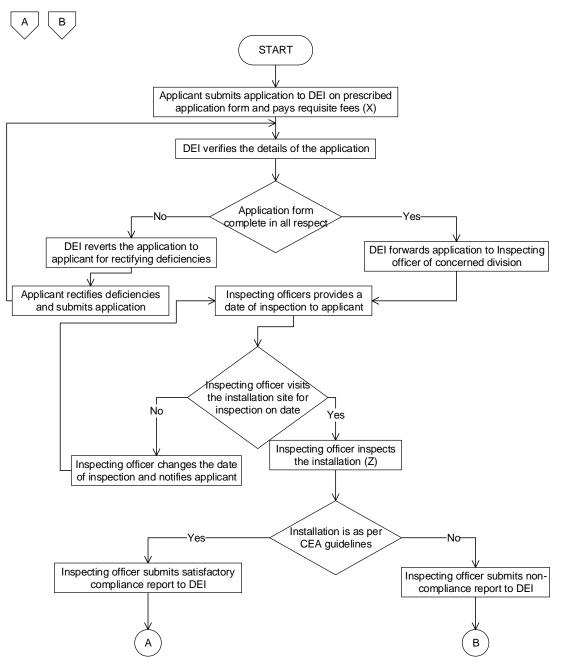


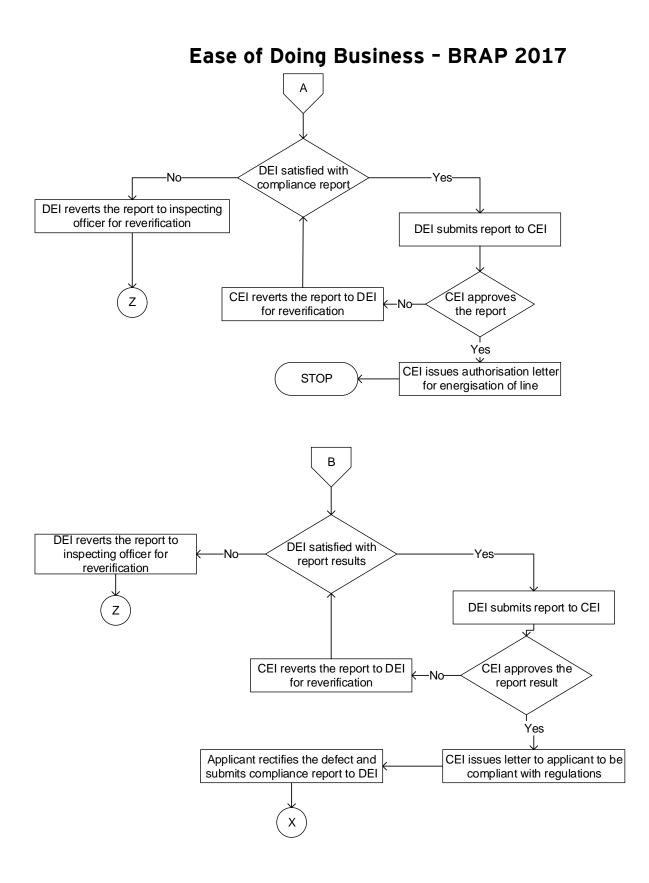
Document checklist for retesting of temporary connection:

- Application Form
- Copy of original test certificate
- Details of Generator and transformer in prescribed form (if applicable)
- Challan Receipt

3. Procedure for approval of CEI prior to energisation of electrical installation for Voltage greater than 650volts

Flowchart: Application for approval of CEI prior to energisation of electrical installation for Voltage greater than 650volts

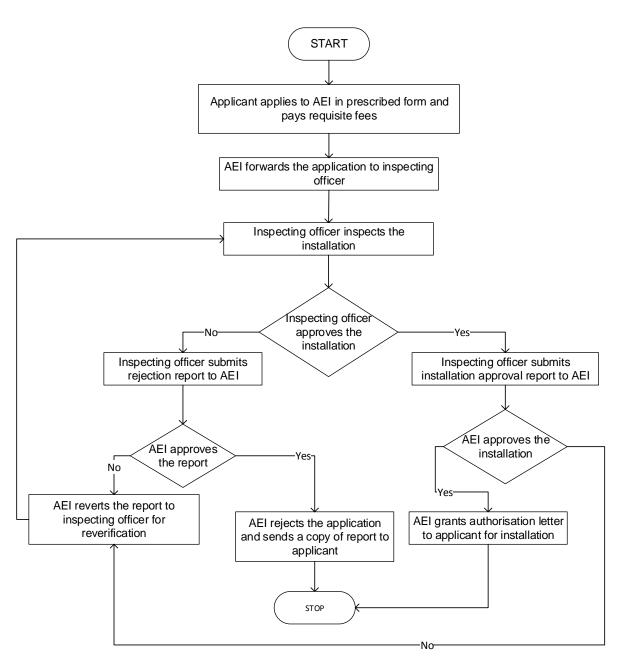




Document checklist for approval of CEI prior to energisation of electrical installation for voltage greater than 650 Volts:

- Application Form
- Details of Transformers and generators in prescribed form
- Single Line Diagram
- Layout / GA diagram
- Plan / section
- Earthing Layout
- Earth Mat sizing calculation
- Challan Receipt

4. Procedure for inspection and testing of consumer's / owner's LT installation

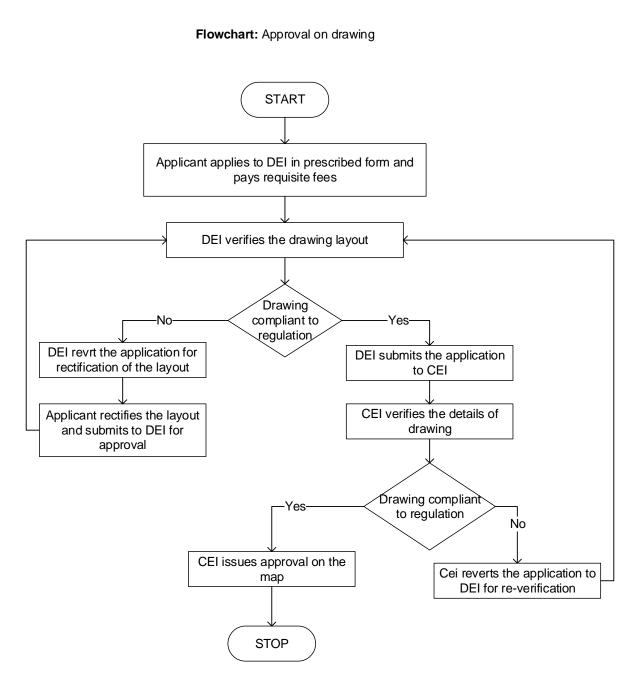


Flowchart: Inspection and testing of consumer / owner LT Installation

Document checklist for Consumer / owner's LT installation:

- Application Form
- Challan Receipt

5. Procedure for approval of drawing, map, plan and sections as per Sec. 53 (f) of Electricity Act 2003



Document checklist for approval of drawing, map, plan and sections as per Sec. 53 (f) of Electricity Act 2003

- Application Form
- Single Line Diagram
- Layout / GA diagram
- Plan / section
- Earthing Layout
- Challan Receipt